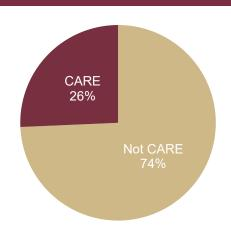
First-Generation Undergraduate Students at FSU Tallahassee

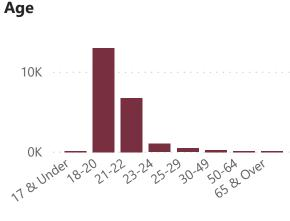
Top Colleges	% 1st Gen
Social Work	43%
Criminology and Criminal Justice	37%
Social Sciences and Public Policy	29%
Human Sciences	26%
Arts and Sciences	25%
Nursing	25%

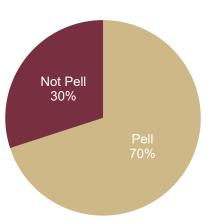
Top Departments	% 1st Gen
Sociology	48%
Social Work	43%
Religion	40%
Criminology	37%
Family and Child Sciences	35%
Geography	33%

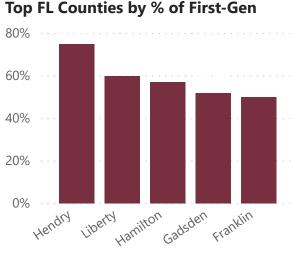
Top Majors	% 1st Gen
Sociology	48%
Mathematics/FSU-Teach	45%
Social Work	43%
Exploratory II	40%
Information Technology	38%
Interdisciplinary Social Science	38%
Criminology	38%
Biology/FSU-Teach	38%
Public Health	37%
Classical Archaeology	36%
Religion	36%

Nonresident Alien

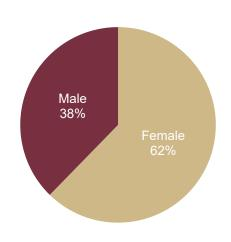


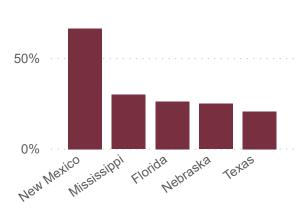






Top States by % of First-Gen





Hispanic/Latino	ien
American Indian or Alaska Native	st G
Asian	Not 1st Gen
Black or African American	Z
Native Hawaiian/Other P.I.	Gen
White	1st (
Two or More Races	
Race and Ethnicity Unknown	

Admit Type	% 1st Gen	First-Gene		
Race ar	d Ethnicity Unknown	18%		
	Two or More Races	25%		
1st (White	15%		
Native	e Hawaiian/Other P.I.	24%		
Black	or African American			53%
Ž			•	

First-Generation Ia	allahassee
Campus Students	Fall 2020

30% 33%

23%

These data represent Fall 2020 undergraduate Tallahassee students who submitted a FAFSA. For this model, first-generation students are those whose parents (father and mother) did not complete a 4-year degree. Data Source: FAFSA Application

Admit Type	% 1st Gen
Other	31%
Transfer	30%
FTIC	23%

25%

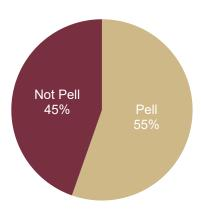


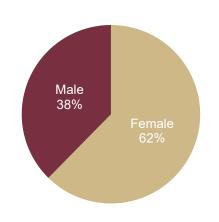
First-Generation Undergraduate Students at FSU Panama City

Top Colleges	% 1st Gen
Applied Studies	43%
Social Sciences and Public Policy	42%
Arts and Sciences	40%
Business	38%
Education	38%
School of Hospitality	33%
Undergraduate Studies	31%

Top Departments	% 1st Gen
Jim Moran Entrepreneurship	50%
Communication (AP)	46%
Public Safety	45%
Social Sciences - Interdisciplinary	42%
Psychology	42%

Top Majors	% 1st Gen
Law Enforcement Operations	60%
Law Enforcement Intelligence	50%
Business Administration	47%
Professional Communication	46%
Interdisciplinary Social Science	42%
Computer Science	40%
Crime Scene Investigations	39%
Elementary Education	38%
Psychology	36%
Recreation, Tourism, Events	35%



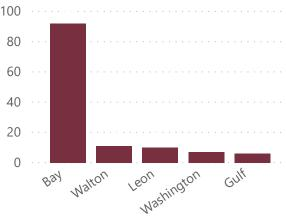


100

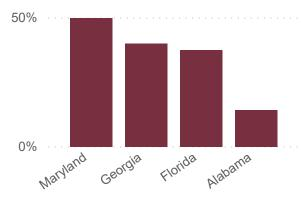
(18-20 21-22 23-24 25-29 30-49 50-64

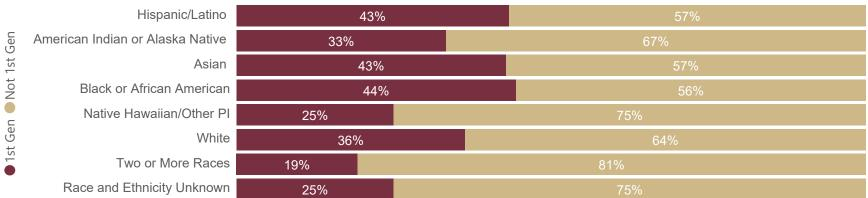
Age

Top FL Counties by # of First-Gen



Top States by % of First-Gen





Admit Type	% 1st Gen
Other	40%
Transfer	40%
FTIC	25%

First-Generation Panama City Campus Students Fall 2020

37%

These data represent Fall 2020 undergraduate Panama City students who submitted a FAFSA. For this model, first-generation students are those whose parents (father and mother) did not complete a 4-year degree.

Data Source: FAFSA Application.



of all Panama City undergraduates who submitted a FAFSA